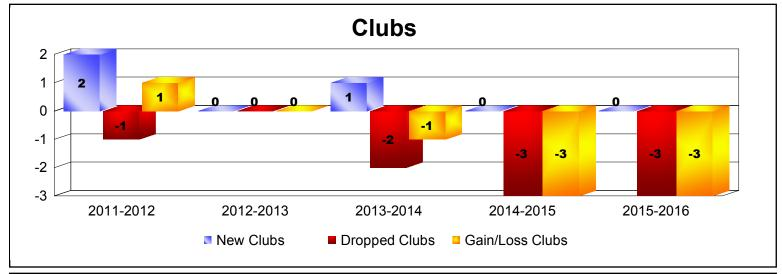
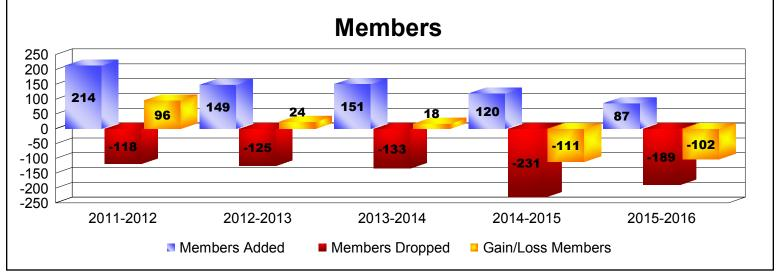
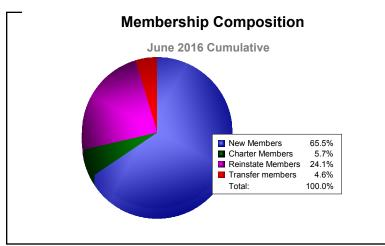
District D 2

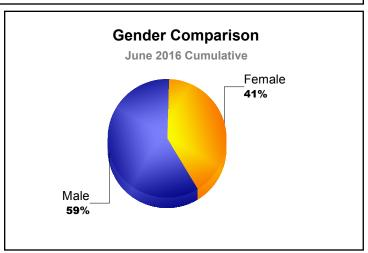
As of June 2016 Cumulative

Year	New Clubs	Dropped Clubs	Gain/ Loss Clubs	New Members	Charter Members	Reinstate Members	Transfer Members	Total Member Added	Total Members Dropped	Gain/ Loss Members
2011-2012	2	-1	1	119	54	41	0	214	-118	96
2012-2013	0	0	0	118	0	30	1	149	-125	24
2013-2014	1	-2	-1	119	26	2	4	151	-133	18
2014-2015	0	-3	-3	67	7	44	2	120	-231	-111
2015-2016	0	-3	-3	57	5	21	4	87	-189	-102
Average	1	-2	-1	96	18	28	2	144	-159	-15









MBR0065 Page 1 of 1 9/15/2016 10:46:34AM